

www.vishay.com

Vishay Sfernice

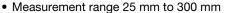
Precision Linear Transducers, Conductive Plastic, up to 300 mm



The 50 L is a compact, accurate and adaptable motion transducer for both industrial and military markets.

| QUICK REFERENCE DATA | | | | | | |
|---|-------|--|--|--|--|--|
| Sensor type LINEAR, conductive plastic | | | | | | |
| Output type | Wires | | | | | |
| Market appliance Professional | | | | | | |
| Dimensions L x 12.7 mm dia. (with L = TET + 41 mi | | | | | | |

FEATURES





- High accuracy ± 1 % down to ± 0.025 %
- Essentially infinite resolution
- Long life
- · Sealed on request
- Material categorization: For definitions of compliance please see <u>www.vishay.com/doc?99912</u>

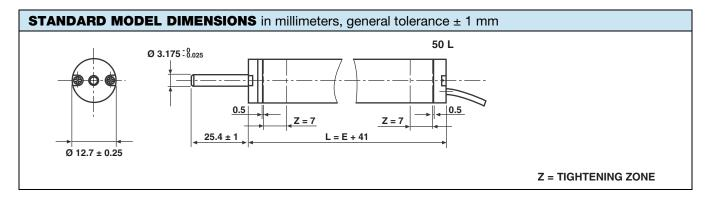
| ELECTRICAL SPECIFICATION | NS | | |
|--|--|--|--|
| Theoretical electrical travel (TET = E) in increments of 25 mm | 25 mm 300 mm | | |
| Independent linearity (over TET) on request | \leq ± 1 % - \leq ± 0.1 % \leq ± 0.05 % for E ≥ 100 mm \leq ± 0.025 % for E ≥ 200 mm | | |
| Actual electrical travel (AET) | $AET = E + 1 \text{ mm} \pm 0.5 \text{ mm}$ | | |
| Ohmic values (R _T) | 400 Ω/cm to 2 kΩ/cm | | |
| Resistance tolerance at 20 °C | ± 20 % | | |
| Repeatability | ≤ 0.01 % | | |
| Maximum power rating | 0.05 W/cm at 70 °C, 0 W at 125 °C | | |
| Wiper current | Recommended: a few µA - 1 mA max. (continuous) | | |
| Load resistance | Minimum 10 ³ x R _T | | |
| Number of tracks | 1; on request 2 | | |
| Insulation resistance | ≥ 1000 MΩ, 500 V _{DC} | | |
| Dielectric strength | ≥ 500 V _{RMS} , 50 Hz | | |

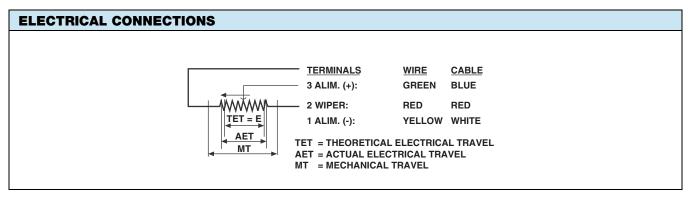
| MECHANICAL SPECIFICATIONS | | | | | | | |
|----------------------------|---|--|--|--|--|--|--|
| Mechanical travel | TET + 2 mm min. | | | | | | |
| Housing | Anodized aluminum | | | | | | |
| Operating force on request | 0.35 N typical 2.50 N typical (standard model) (sealed model) | | | | | | |
| Shaft (free rotation) | Stainless steel | | | | | | |
| Termination on request | 3 wires PTFE AWG-30, L = 300 mm cable or connector | | | | | | |
| Wiper | Precious metal multifinger | | | | | | |
| Sealing | IP65 on request | | | | | | |

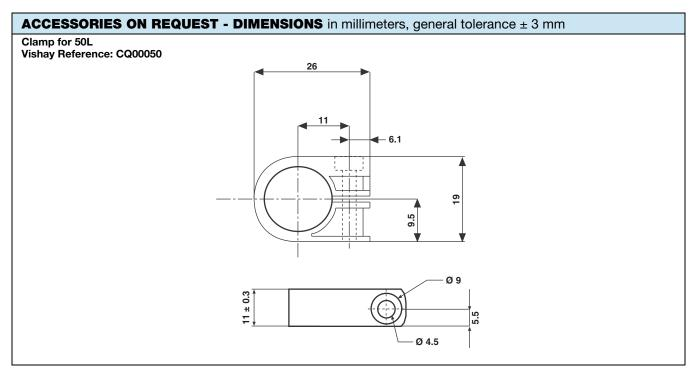
| PERFORMANCE | | | | | | |
|-----------------------------|---|--|--|--|--|--|
| Operating life | 25 million cycles typical/1 Hz/T° = 20 °C ± 5 °C/80 % TET | | | | | |
| Temperature range | - 55 °C to + 125 °C | | | | | |
| Sine vibration on 3 axes | 1.5 mm peak to peak or 15 g - 10 Hz - 2000 Hz | | | | | |
| Mechanical shocks on 3 axes | 50 g -11 ms - half sine | | | | | |

www.vishay.com

Vishay Sfernice



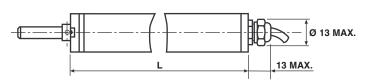




Vishay Sfernice

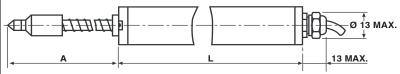
OPTIONS - DIMENSIONS in millimeters

OPTION 1: SEALED (IP65): W03242



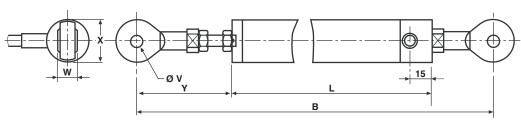
| MODEL | CODE | L |
|-------|--------|------------|
| 50 L | W03242 | TET + 70.5 |

OPTION 2: SPRING LOADED SHAFT; OUTPUT BY SHIELDED CABLE: W01743



| MODEL | CODE | Α | L |
|-------|--------|-----|------------|
| 50 L1 | W01743 | 70 | |
| 50 L2 | W01743 | 116 | TET + 97.8 |
| 50 L3 | W01743 | 162 | 161 + 97.0 |
| 50 L4 | W01743 | 208 | |

OPTION 3: DOUBLE BALL JOINT: W01565



| MODEL CODE | | В | L | øν | W | Х | Υ | TET |
|-------------|----------|-------------|------------|----|---|----|--------|------------|
| 50 L W01565 | L1 to L3 | TET + 108.5 | TET + 57.5 | 3 | 6 | 12 | 30 ± 2 | 25 to 75 |
| | L4 to L6 | TET + 133.5 | TET + 82.5 | 3 | 6 | 12 | 30 ± 2 | 100 to 150 |

| ORDERI | ORDERING INFORMATION/DESCRIPTION | | | | | | | | | |
|--------|----------------------------------|------------------------------|-------------------------------------|---|--|-----------------------------|-------------|--|--|--|
| REC | 50 | L | 3 | D | 103 | W | e1 | | | |
| SERIES | MODEL | NUMBER OF TRACKS | THEORETICAL ELECTRICAL TRAVEL | LINEARITY | OHMIC VALUE | MODIFICATIONS | LEAD FINISH | | | |
| | | L = 1 track LL = 2 tracks | Times 25 mm | A: ± 1 % D: ± 0.1 % E: ± 0.05 % F: ± 0.025 % | First 2 digits are significant numbers 3 rd digit indicates number of zeros | Special feature code number | Sn Ag Cu | | | |

| SAP PART NUMBERING GUIDELINES | | | | | | | | |
|-------------------------------|-------|-----|-----------|-------------|------------------|--|--|--|
| RE 50 L 3 D 103 W | | | | | | | | |
| SERIES | MODEL | TET | LINEARITY | OHMIC VALUE | SPECIAL FEATURES | | | |



Legal Disclaimer Notice

Vishay

Disclaimer

ALL PRODUCT, PRODUCT SPECIFICATIONS AND DATA ARE SUBJECT TO CHANGE WITHOUT NOTICE TO IMPROVE RELIABILITY, FUNCTION OR DESIGN OR OTHERWISE.

Vishay Intertechnology, Inc., its affiliates, agents, and employees, and all persons acting on its or their behalf (collectively, "Vishay"), disclaim any and all liability for any errors, inaccuracies or incompleteness contained in any datasheet or in any other disclosure relating to any product.

Vishay makes no warranty, representation or guarantee regarding the suitability of the products for any particular purpose or the continuing production of any product. To the maximum extent permitted by applicable law, Vishay disclaims (i) any and all liability arising out of the application or use of any product, (ii) any and all liability, including without limitation special, consequential or incidental damages, and (iii) any and all implied warranties, including warranties of fitness for particular purpose, non-infringement and merchantability.

Statements regarding the suitability of products for certain types of applications are based on Vishay's knowledge of typical requirements that are often placed on Vishay products in generic applications. Such statements are not binding statements about the suitability of products for a particular application. It is the customer's responsibility to validate that a particular product with the properties described in the product specification is suitable for use in a particular application. Parameters provided in datasheets and / or specifications may vary in different applications and performance may vary over time. All operating parameters, including typical parameters, must be validated for each customer application by the customer's technical experts. Product specifications do not expand or otherwise modify Vishay's terms and conditions of purchase, including but not limited to the warranty expressed therein.

Except as expressly indicated in writing, Vishay products are not designed for use in medical, life-saving, or life-sustaining applications or for any other application in which the failure of the Vishay product could result in personal injury or death. Customers using or selling Vishay products not expressly indicated for use in such applications do so at their own risk. Please contact authorized Vishay personnel to obtain written terms and conditions regarding products designed for such applications.

No license, express or implied, by estoppel or otherwise, to any intellectual property rights is granted by this document or by any conduct of Vishay. Product names and markings noted herein may be trademarks of their respective owners.